

SGC0601A thru SGC0607A

GOOD-ARK Electronics

6A,50-1000V Standard Rectifiers

Features

- Low leakage current
- Low forward voltage drop
- Glass passivated chip junction
- Moisture sensitivity: level 1, per J-STD-020
- Halogen-free according to IEC 61249-2-21 definition
- High temperature soldering guaranteed: 260°C/10 seconds



Applications

For use of general purpose rectification in lighting, cellular phone, portable device, power supplies and other consumer applications.

Maximum Ratings & Electrical Characteristics(TA=25°C unless otherwise noted)									
Parameter	Symbol	SGC0601A	SGC0602A	SGC0603A	SGC0604A	SGC0605A	SGC0606A	SGC0607A	Unit
Maximum repetitive peak reverse voltage	Vrrm	50	100	200	400	600	800	1000	V
Maximum RMS voltage	VRMS	35	70	140	280	420	560	700	V
Maximum DC blocking voltage	V _{DC}	50	100	200	400	600	800	1000	V
Maximum average forward rectified current	lf(av)		6					А	
Peak forward surge current,8.3ms single half sine-wave superimposed on rated load per diode	Ifsm		180				A		
Operating junction temperature range	TJ	-55 to +150			°C				
Storage temperature range	T _{STG}	-55 to +150				°C			

Thermal-Mechanical Specifications (TA=25°C unless otherwise noted)					
Parameter	Symbol	Тур	Unit		
Thermal Resistance, Junction to Ambient	Reja	40	°C /W		
Thermal Resistance, Junction to Case	Rejc	15	°C /W		
Thermal Resistance, Junction to Lead	$R_{ extsf{ heta}JL}$	7	°C /W		



SGC0601A thru SGC0607A GOOD-ARK Electronics

Electrical Specifications(TA=25°C unless otherwise noted)										
Parameter	Symbol	Test Conditions	SGC0601A	SGC0602A	SGC0603A	SGC0604A	SGC0605A	SGC0606A	SGC0607A	Unit
Forward Drop Voltage	VF	I⊧=6A		1.1				V		
Reverse	lв	TJ =25℃		10						
leakage current @V _R	IR	TJ=125℃		250						uA
Typical junction capacitance	CJ	4.0 V 1 MHZ	35				pF			
Typical reverse	I _F =0.5A,									
recovery	trr I _R =1.0A,		4							uS
time		I _{RR} =0.25A								

Note:

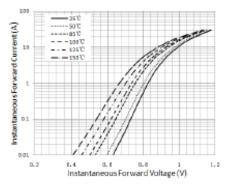
1. Mounted on copper pad area of 30 x 30mm to each terminal.



SGC0601A thru SGC0607A GOOD-ARK Electronics

Ratings and Characteristics Curves

(TA = 25°C unless otherwise noted)





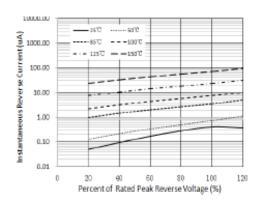


Figure 3. Typical Reverse Characteristics

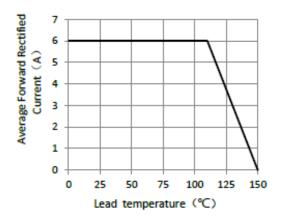


Figure 5. Forward Current Derating Curve

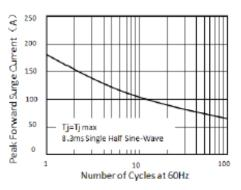


Figure 2.Maximum Non-Repetitive Peak Forward Surge Current

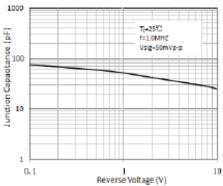


Figure 4. Typical Junction Capacitance

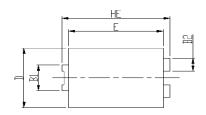


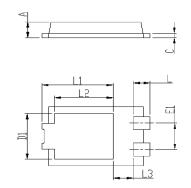
SGC0601A thru SGC0607A GOOD-ARK Electronics

Package Outline Dimensions

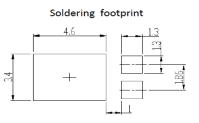
in inches (millimeters)

eSGC (TO-277B)





			_			
DIM	Unit:	mm	Unit: inch			
DIN	MIN	MAX	MIN	MAX		
HE	6.4	6.6	0.252	0.260		
E	5.6	5.8	0.220	0.228		
D	4.1	4.3	0.161	0.169		
B1	1.7	1.9	0.067	0.075		
B2	0.8	1	0.031	0.039		
Α	1.05	1.2	0.041	0.047		
С	0.3	0.4	0.012	0.016		
L	0.85	1.1	0.033	0.043		
L1	4.2	4.4	0.165	0.173		
L2	3.52	Тур.	0.139	9 Typ.		
L3	1.1	1.4	0.043	0.055		
D1	3	3.3	0.118	0.130		
E1	1.86	Тур.	0.073	В Тур.		



Revision History

Document Version	Date of release	Description of changes
Rev.A	2021.06.01	Released Datasheet
Rev.B	2023.10.13	Modify document format
Rev.C	2023.12.29	Modify package name



SGC0601A thru SGC0607A

GOOD-ARK Electronics

Disclaimers

These materials are intended as a reference to assist our customers in the selection of the Suzhou Good-Ark product best suited to the customer's application; they do not convey any license under any intellectual property rights, or any other rights, belonging to Suzhou Good-Ark Electronics Co., Ltd.or a third party.

Suzhou Good-Ark Electronics Co., Ltd. assumes no responsibility for any damage, or infringement of any thirdparty's rights, originating in the use of any product data, diagrams, charts, programs, algorithms, or circuit application examples contained in these materials.

All information contained in these materials, including product data, diagrams, charts, programs and algorithms represents information on products at the time of publication of these materials, and are subject to change by Suzhou Good-Ark Electronics Co., Ltd. without notice due to product improvements or other reasons. It is therefore recommended that customers contact Suzhou Good-Ark Electronics Co., Ltd. or an authorized Suzhou Good-Ark Electronics Co., Ltd. for the latest product information before purchasing a product listed herein. The information described here may contain technical inaccuracies or typographical errors. Suzhou Good-Ark Electronics Co., Ltd. assumes no responsibility for any damage, liability, or other loss rising from these inaccuracies or errors. Please also pay attention to information published by Suzhou Good-Ark Electronics Co., Ltd. by various means, including our website home page. (http://www.goodark.com)

When using any or all of the information contained in these materials, including product data, diagrams, charts, programs, and algorithms, Please be sure to evaluate all information as a total system before making a final decision on the applicability of the information and products. Suzhou Good-Ark Electronics Co., Ltd. assumes no responsibility for any damage, liability or other loss resulting from the information contained herein.

The prior written approval of Suzhou Good-Ark Electronics Co., Ltd. is necessary to reprint or reproduce in whole or in part these materials.

Please contact Suzhou Good-Ark Electronics Co., Ltd. or an authorized distributor for further details on these materials or the products contained herein.